

Solenoid operated valves pilot operated poppet type 2-way normally open Common cavity, Size 16

VEI-16-16A-NA

OD.15 - X - 75 - Y - Z-00

RE 18323-43Edition: 03.2020
Replace: 06.2019

Technical data

New VEI-16 family incorporates a new solenoid concept providing excellent performance and enables cartridges to work in severe environment. Cartridges also incorporates advanced design of hydraulic parts providing excellent hydraulic performance.

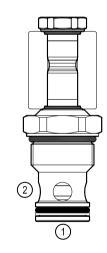
Technical data

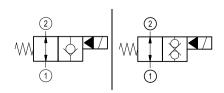
General

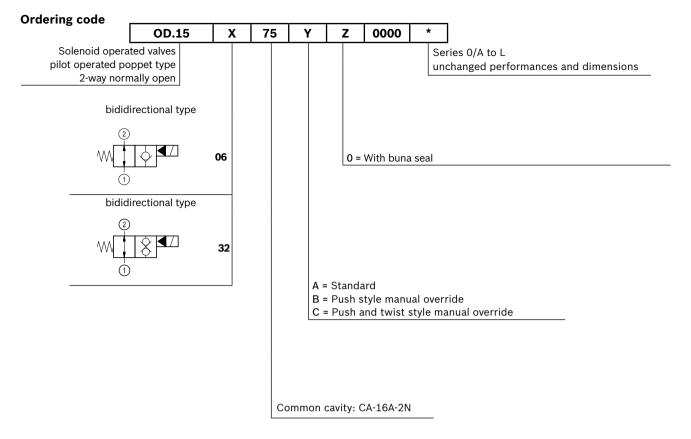
Weight		0.25 kg (0.55 lbs)	
Installation orientation	Unrestricted		
Storage ambient temperature range		-40 to 100 °C (-40 to 212 °F)	
Operating ambient tempe	-30 to 90 °C (-22 to 194 °F)		
Salt spray test to DIN EN ISO 9227:2017-07		500h	
Hydraulic			
Max. operating pressure		350 bar (5000 psi)	
Flow range	5 - 150 l/min (1 - 40 gpm)		
Fatigue cycle life	1 million cycles at 350 bar		
Max. internal leakage:	20 drops/min.		
Fluid temperature range	-20 to 80 °C (-4 to 176 °F)		
Fluids: Mineral-based or viscosities of 20 to 380 r		th lubricating properties at	
Installation torque		130 - 150 Nm (96 - 111 ft-lbs)	
Recommended degree		Nominal value max. 10 µm	
of fluid contamination		(NAS 8) ISO 4406 19/17/14	
MTTFD		150 years see RE 18350-51	
Common cavity		CA-16A-2N see 18325-70	
Seal kit for X=06	code material no.	RG75E201052010 R934004079	
Seal kit for X=32	code material no.	RG75E201053010	
Seal kit coil and standard cap	code material no.	RG01Z0010000100 R930058940	
Seal kit coil and protective	code	RG03Z0010000100	
cap only for Y=B		R930067870	
Seal kit coil and protective cap only for Y=C	code material no.	RG04Z0010000100 R930069171	
Other technical data		See data sheet 18350-50	
Electrical			
Type of voltage		DC voltage	
Coil type		D36	
Supply voltage		See data sheet 18325-90	
Voltage tolerance against ambient temperature		See characteristic curve	
Power consumption		20 W	
Type of protection		See data sheet 18325-90	
Note: Coils must be orde	red senaratel	v	



PATENT PENDING





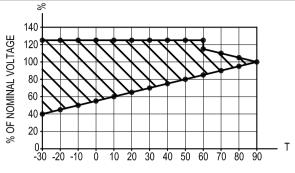


Preferred types

Туре	Material number	Туре	Material :
OD150675A000000	R930069970		
OD153275A000000	R930070068		
OD153275C000000	R930070835		
			

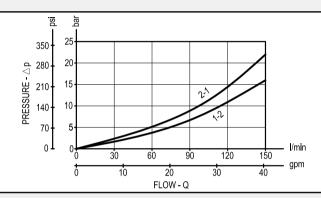
Characteristic curves

All Versions - Admissible supply voltage Vs. Ambient temperature at 100% duty cycle

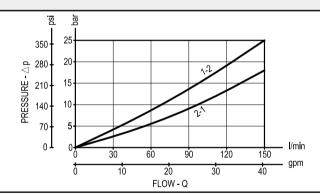


AMBIENT TEMPERATURE (°C)

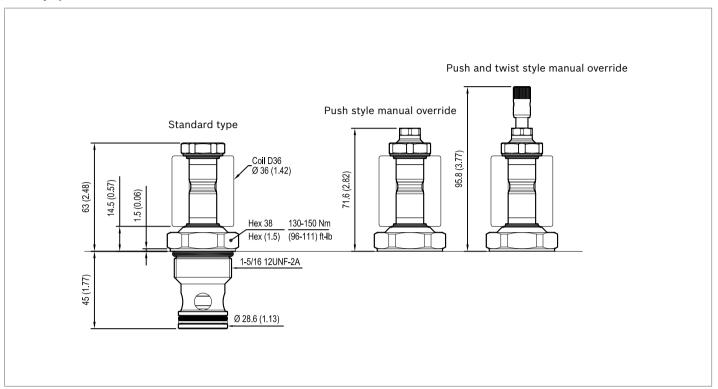
Versions 06



Versions 32



Dimensions Solenoid operated valves, poppet 2-way normally open



Bosch Rexroth Oil Control S.p.A.

Via Leonardo da Vinci 5
P.O. Box no. 5
41015 Nonantola – Modena, Italy
Tel. +39 059 887 611
Fax +39 059 547 848
compact-hydraulics-cv@boschrexroth.com
www.boschrexroth.com/compacthydraulics

© This document, as well as the data, specifications and other information set forth in it, are the exclusive property of Bosch Rexroth Oil Control S.p.a.. It may not be reproduced or given to third parties without its consent. The data specified above only serve to describe the product. No statements concerning a certain condition or suitability for a certain application can be derived from our information. The information given does not release the user from the obligation of own judgment and verification. It must be remembered that our products are subject to a natural process of wear and aging. Subject to change.