


Check and metering valve

RE 18309-02

Edition: 03.2016

Replaces: 07.2012

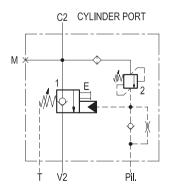
A-VBC-78-SX



Description

Upstream flow (V2 - C2) to the cylinder is free through a check valve, and reverse flow (C2 - V2) is locked/metered by a leak free spool (1) which provides fine metering in the initial opening stroke. The spool, normally held closed by an adjustable spring force, is remotely controlled by joystick pilot pressure; the pilot pressure required to move the spool is load independent because the spring is vented to Tank. The valve includes a small relief cartridge (2) which senses C2 pressure and opens under overload or shock conditions in order to pilot wide open the metering spool and to allow cylinder pressure to be relieved downstream through the main hose (V2) and through the main control valve.

Note: port identified with M are not protected with calibrated orifice but in direct connection with pressure channels.



Technical data

08.49.30 - X - Y - Z

Max. operating pressure	420 bar (6000 psi)		
Max. flow	40 l/min. (11 gpm)		
Weight	1.87 kg (4.1 lbs)		
Manifold material	Zinc plated steel		
Fluid	Mineral oil (HL, HLP) according DIN 51524		
Fluid temperature range	-30 °C to 100 (-22 to 212 °F)		
Viscosity range	10 to 500 mm ² /s (cSt)		
Recommended degree of fluid contamination	Class 19/17/14 according to ISO 4406		

This valve is designed to be pipe mounted on boom cylinders of hydraulic excavators, and, with specific adjustments, it can become part of load holding and load lowering systems designed to comply with ISO Standard 8643 (hose burst protection).

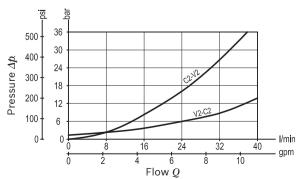
Note: the Tank vented port must be connected to a "low pressure tank line" (to the joystick tank line, or to tank directly).

The Factory sealed "E" screw can be used for Emergency spool opening and boom lowering, in case of pilot pressure failure; once the emergency boom lowering is completed, the "E" screw must be restored to its original position and locked.

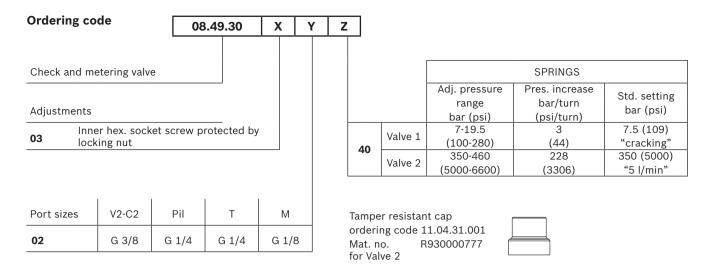
Other technical data see data sheet 18350-50
--

Note: for applications outside these parameters, please consult us.

Characteristic curve



A-VBC-78-SX | Check and metering valve

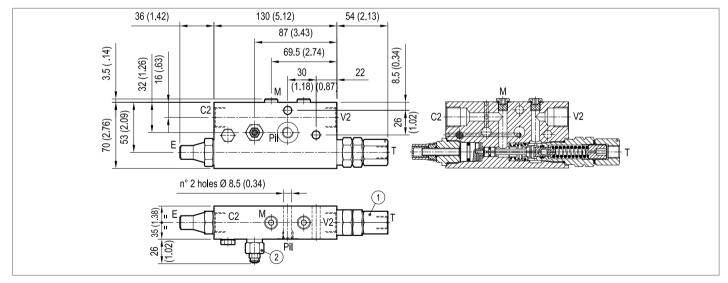


Preferred types

2

Туре	Material number	Тур	е	Material number
08493003024000A	R930006695			

Dimensions



Bosch Rexroth Oil Control S.p.A.

Via Leonardo da Vinci 5 P.O. Box no. 5

41015 Nonantola – Modena, Italy

Tel. +39 059 887 611 Fax +39 059 547 848

compact-hydraulics-pib@boschrexroth.com www.boschrexroth.com/compacthydraulics

© This document, as well as the data, specifications and other information set forth in it, are the exclusive property of Bosch Rexroth Oil Control S.p.a.. It may not be reproduced or given to third parties without its consent. The data specified above only serve to describe the product. No statements concerning a certain condition or suitability for a certain application can be derived from our information. The information given does not release the user from the obligation of own judgment and verification. It must be remembered that our products are subject to a natural process of wear and aging. Subject to change.