
Rexroth Bosch Group

Dual counterbalance

VBSO-DE-33-FC2



Description

It provides static and dynamic control of load by regulating the flow IN and OUT of the actuator, through ports C1 and C2. This valve module includes 2 sections, each one composed by a check and a relief valve pilot assisted by pressure in the opposite line: the check section allows free flow into the actuator, then holds the load against reverse movement; with pilot pressure applied at the line across, the pressure setting of the relief is reduced in proportion to the stated ratio until opening and allowing controlled reverse flow. Back-pressure at V1 or V2 is additive to the pressure setting in all functions. For better safety and compact assembly, the C1 and C2 ports are gasket mounted directly on the actuator.

05.44.33 - X - Y - Z

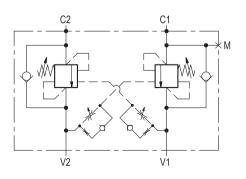
RE 18307-66 Edition: 03.2016 Replaces: 09.2011

Technical data

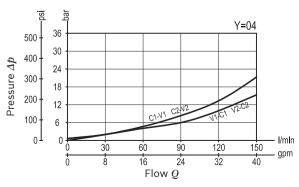
Operating pressure	up to 210 bar (3000 psi)		
Max. flow	150 l/min. (40 gpm)		
Weight	2.8 kg (6.2 lbs)		
Manifold material	Anodized aluminium		
Note: aluminium bodies are often strong enough for operating pressures exceeding 210 bar (3000 psi), depending from the fatigue life expected in the specific application. If in doubt, consult our Service Network.			
Flange seal kit ¹⁾	E0000000000012 (R930005945)		
Fluid	Mineral oil (HL, HLP) according DIN 51524		
Fluid temperature range	-30 °C to 100 (-22 to 212 °F)		
Viscosity range	5 to 800 mm ² /s (cSt)		
Recommended degree of fluid contamination	Class 19/17/14 according to ISO 4406		
Other technical data	see data sheet 18350-50		
Relief setting: at least 1.3 times the highest expected load.			

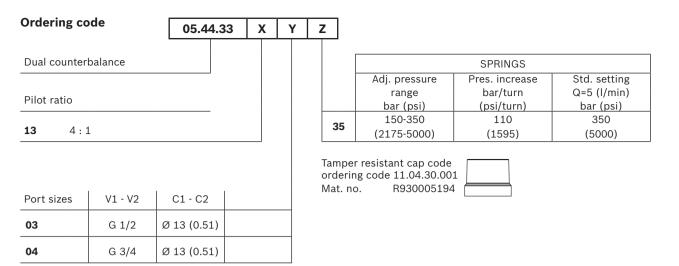
Note: for applications outside these parameters, please consult us.

¹⁾ Seals for 5 valves.



Characteristic curve

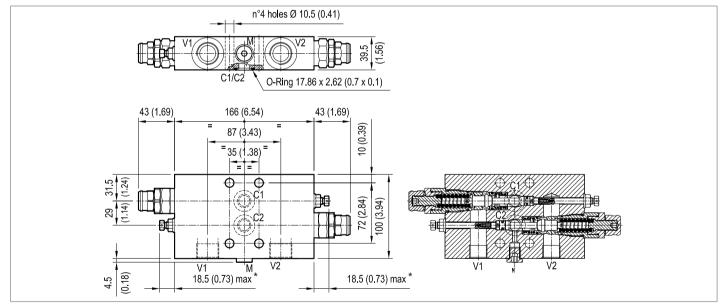




Preferred types

Туре	Material number	Туре	Material number
05443313033500D	R930007464		
05443313043500D	R930007140		

Dimensions



* The adjusting screw can be completely unscrewed. Do not exceed the indicated protrusion range of the adjusted screw.

Bosch Rexroth Oil Control S.p.A. Via Leonardo da Vinci 5 P.O. Box no. 5 41015 Nonantola – Modena, Italy Tel. +39 059 887 611 Fax +39 059 547 848 compact-hydraulics-pib@boschrexroth.com www.boschrexroth.com/compacthydraulics © This document, as well as the data, specifications and other information set forth in it, are the exclusive property of Bosch Rexroth Oil Control S.p.a.. It may not be reproduced or given to third parties without its consent. The data specified above only serve to describe the product. No statements concerning a certain condition or suitability for a certain application can be derived from our information. The information given does not release the user from the obligation of own judgment and verification. It must be remembered that our products are subject to a natural process of wear and aging. Subject to change.