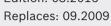


Relief, direct acting guided poppet type Common cavity, Size 10

VSBG-10A

04.11.56 - X - 85 - Z

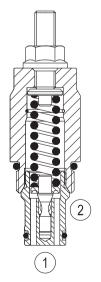
RE 18318-06 Edition: 03.2016

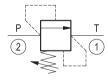




Description

Flow is blocked from 2 to 1 until pressure increases to meet the selected valve setting, lifting the poppet from its seat and allowing relief flow through port 1 to tank. Pressure at port 1 is additive to the relief setting of the valve. The unique Bosch rexroth oil control poppet design provides enhanced stability at all flows and pressures.

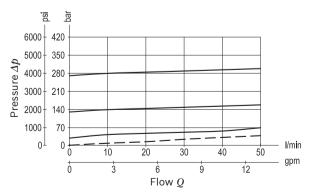


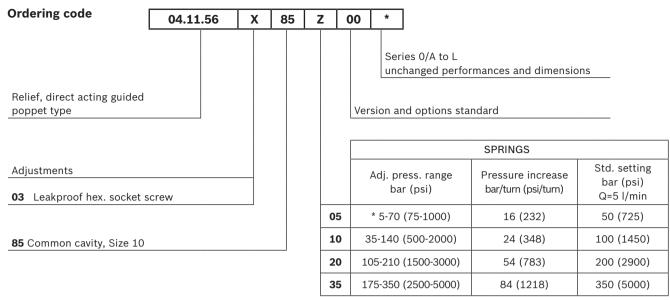


350 bar (5000 psi)
350 bar (5000 psi)
50 l/min (13 gpm)
15 drops/min.
-30 to 100 °C (-22 to 212 °F)
41 - 47 Nm (30 - 35 ft-lbs)
0.2 kg (0.44 lbs)
CA-10A-2N (see data sheet 18325-70)
Please refer to section "Hydraulic integrated circuit" or consult factory
Code: RG10A2010530100
material no: R901111366
Mineral-based or synthetics with lubricating properties at viscosities of 10 to 500 mm²/s (cSt)
Nominal value max. 10µm (NAS 8) / ISO 4406 19/17/14
No restrictions
See data sheet 18350-50

- 1) At 80% of pressure setting
- 2) Only external seals for 10 valves

Characteristic curve





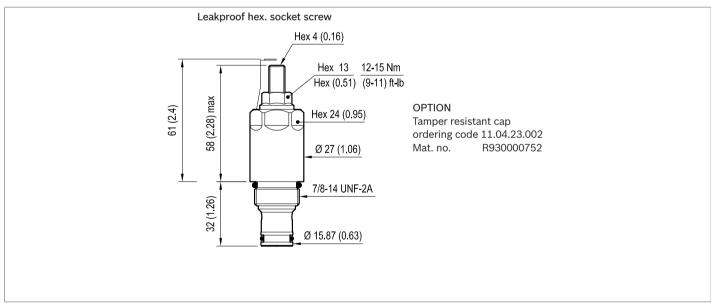
Note: Special settings available. Contact factory authorized representative for ordering code.

Preferred types

Туре	Material number
041156038505000	R901157894
041156038510000	R901113622
041156038520000	R901113624
041156038535000	R901113626

Туре	Material number

Dimensions



Bosch Rexroth Oil Control S.p.A.

Via Leonardo da Vinci 5
P.O. Box no. 5
41015 Nonantola – Modena, Italy
Tel. +39 059 887 611
Fax +39 059 547 848
compact-hydraulics-cv@boschrexroth.com
www.boschrexroth.com/compacthydraulics

© This document, as well as the data, specifications and other information set forth in it, are the exclusive property of Bosch Rexroth Oil Control S.p.a.. It may not be reproduced or given to third parties without its consent. The data specified above only serve to describe the product. No statements concerning a certain condition or suitability for a certain application can be derived from our information. The information given does not release the user from the obligation of own judgment and verification. It must be remembered that our products are subject to a natural process of wear and aging. Subject to change.

^{*} minimum pressure setting intended with Q=5 I/min